### HR Technology in the Age of Big Data

Presented By: Diya Obeid, Founder & CEO, JobDiva



### **Talking Points**

- History of HR technology evolution
- Categories of labor
- HR-Related families of products/solutions
- Anecdotes
- Demos
- How did we get here and where are we going

- Market research
- Commentaries
- Media and sponsorship
- Concepts and particulars
- Simple, not complex, may be trivial
- Intentional duplicate slides
- JobDiva and Axelon



#### **Technology Timeline**

Mainframe hardware manufacturers delivering system software (mid-20th century and earlier to the present)

System software delivered by the non-manufacturers (60's to the present)

ERPs (70's to the present)

Minicomputers (hardware and system software by the same companies). The beginnings of the software industry (70's to the 90's)

PC-based systems (80's to the present)

Web-based Software (Turn of the millennium to the present)



Technology Timeline

### **Distributed Computing**



Minicomputers (1970's)

- The age of the pattes d'éléphant
- Crushed the large computer and large corporate data centers

Personal Computing (1980's)

- The prelude to today's ATSes
- The beginnings of commoditization
- Fax to Internet





# Emergence of HR Computing from Within Enterprise Computing



#### **Enterprise Resource Planning Systems (ERPs)**



A 1990's acronym for technology rooted in the 1970's













#### The Emerging 1980's: Non-ERP ATSes

The ancestors of today's ATSes



#### **CURRENT ERP LANDSCAPE**



























ORACLE!

**NET**SUITE









PeopleSoft

KHAOS Cloud



















**ORACLE** JD Edwards

Acumatica













SHOP



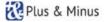
mie solutions"

integrated Data informed Decisions































### **CRM (Dinosaurs in Disguise)** An offspring of an ERP functionality





























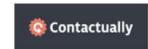






































































































### **Gig Platforms**















#### **HR Technology Evolution Recap**

ERPs:

ATSes for small business on PCs in a LAN

Job boards

Web-based ATSes

**Social Networks** 

SAAS ATSes

70's-the present

80's and 90's

90's-the present

Late 90's-the present

2000's-the present

2000's-the present



#### **JOB BOARDS and AGGREGATORS**













































































































### The Early Enterprise Web ATSes







### Today's ATSes





SAAS

A Utility

The Various Flavor



#### Connecting the Lego Corporate Assessments **Benefits** VMS Social Payroll Responsibility Background Check **Email ATS Testing** Job Boards **VOIP Texting** Social Career Media **Planning**

Diya Obeid, Founder & CEO, JobDiva

### **ATS**











































































































































### The Larger Ecosystem

Integrations

Modes of communication, spidering vs APIs



### JobDiva Integrations, VMS





























































































































#### JobDiva Coddler





### JOB BOARDS and AGGREGATORS INTEGRATIONS with JobDiva













































































































# JobDiva Integrations

### SOCIAL MEDIA STATUS UPDATES

























#### TEXT MESSAGE









SAVED EMAILS &CALENDAR







## JobDiva Integrations Cont...

**PAYROLL** 

**BILLING** 























### BACKGROUND CHECK



**TESTING** 

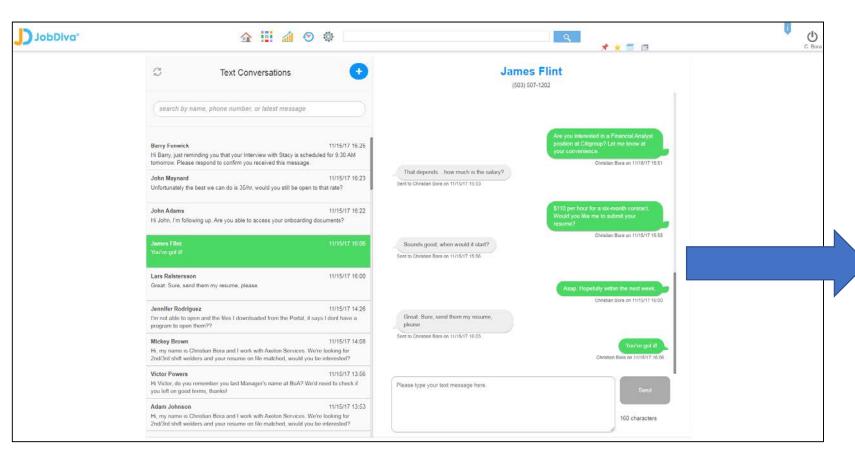


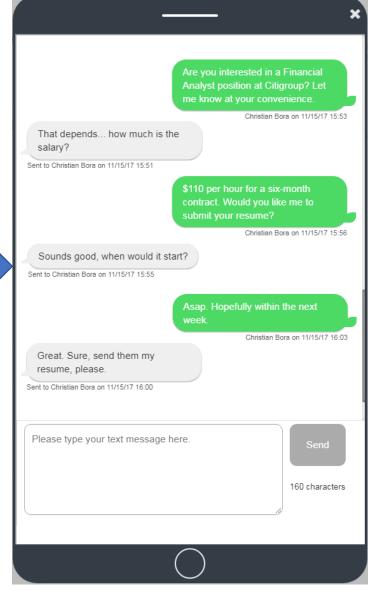






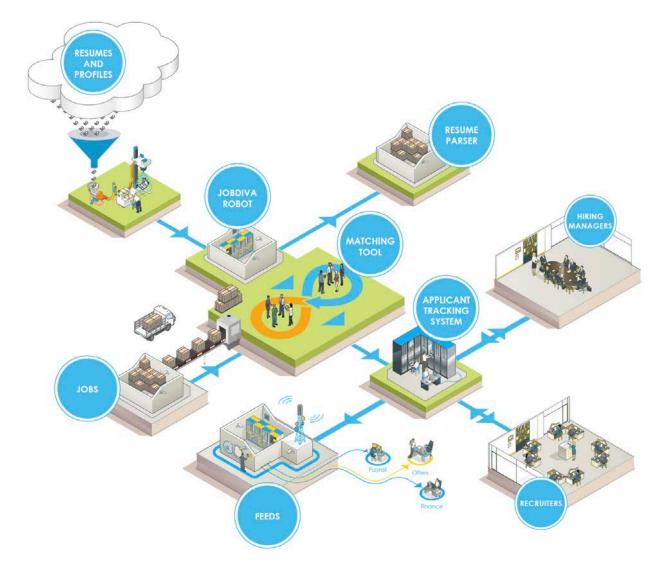
#### **JobDiva Texting**





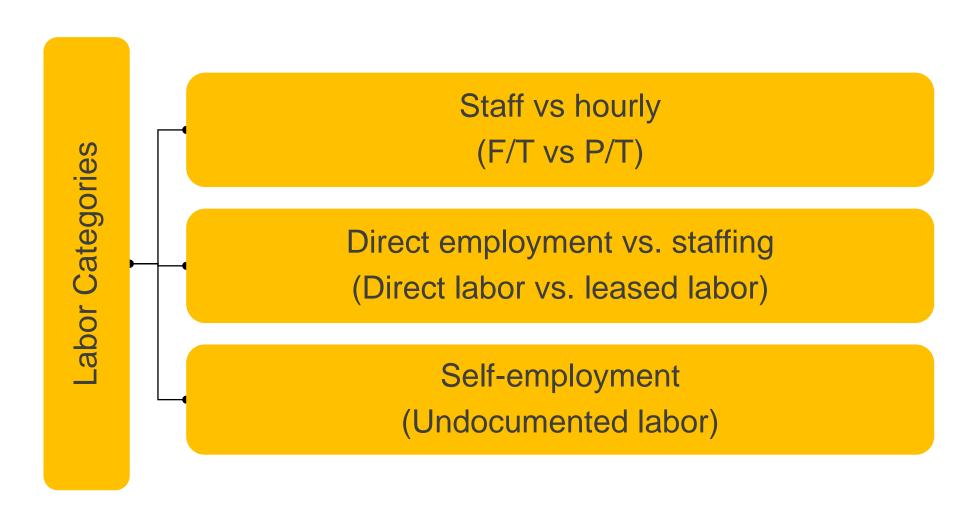


#### **JobDiva Process**





#### **Labor Categories**





### **Largest Global Staffing Firms**

Company	2016 Revenue (US\$ Billions)	<b>Headquarters Country</b>
The Adecco Group	22.5	Switzerland
Randstad	20.7	Netherlands
Manpower Group	19.2	United States
Allegis Group	10.2	United States
Recruit	9.8	Japan



### The Largest Global Staffing Companies



€22,708 in EUR millions







### Global Distribution of Staffing Labor

Revenues	by segment
1101011000	by beginner

	Revenues in	Revenues in EUR		Variance				% of total revenues	
	2016	2015	EUR	Constant currency	Organic	Organic TDA <sup>1</sup>	2016	2015	
France	4,947	4,714	5%	5%	5%	5%	22%	22%	
North America	4,672	4,670	0%	0%	0%	0%	20%	21%	
UK & Ireland	2,176	2,285	(5)%	6%	3%	3%	10%	10%	
Germany, Austria, Switzerland	2,175	2,190	(1)%	0%	0%	0%	10%	10%	
Benelux & Nordics	1,897	1,815	5%	5%	4%	4%	8%	8%	
Italy	1,464	1,300	13%	13%	13%	14%	6%	6%	
Japan	1,276	1,119	14%	2%	2%	2%	6%	5%	
Iberia	979	898	9%	9%	9%	9%	4%	4%	
Rest of World	2,690	2,623	3%	10%	11%	11%	12%	12%	
Lee Hecht Harrison	432	396	9%	10%	2%	2%	2%	2%	
Adecco Group	22,708	22,010	3%	5%	4%	4%	100%	100%	

<sup>1</sup> TDA = trading days adjusted



Adecco

Diya Obeid, Founder & CEO, JobDiva

### Global Distribution of Staffing Labor

Dougonia

#### **Development in the main geographic markets**

in millions of €, unless otherwise indicated



	Revenue		Organic	Average candidates		Average corporate staff	
	2016	2015	growth	2016	2015	2016	2015
North America	4,719.9	4,653.4	1%	109,200	108,800	6,530	6,430
Netherlands	3,185.6	3,076.9	3%	82,500	76,600	4,320	4,150
France	3,045.1	2,845.1	7%	78,200	74,600	3,570	3,460
Germany	2,087.6	1,969.6	6%	47,000	45,800	2,660	2,570
Belgium & Luxembourg	1,372.5	1,350.3	2%	41,900	41,400	1,940	1,890
Iberia	1,275.1	1,193.5	7%	63,200	61,000	1,870	1,750
United Kingdom	817.2	909.5	1%	14,700	16,000	1,530	1,560
Other European countries	2,338.5	1,576.6	13%	79,600	60,100	4,150	2,820
Rest of the world	1,842.6	1,644.3	7%	110,000	113,100	5,510	4,930
Corporate	n.a.	n.a.	n.a.	n.a.	n.a.	200	190
	20,684.1	19,219.2	5%	626,300	597,400	32,280	29,750



Source: Randstad 2016 Annual Report

### Global Distribution of Staffing Labor

Amounts represent 2016 Percentages represent 2016 compared to 2015	Reported Amount (in millions)	Reported Variance	Impact of Currency	Variance in Constant Currency	Impact of Acquisitions (in Constant Currency)	Organic Constant Currency Variance
Revenues from Services						
Americas:						
United States	\$ 2,836.8	(5.6)%	-%	(5.6)%	0.7%	(6.3)%
Other Americas	1,460.4	(1.7)	(15.8)	14.1	4.5	9.6
	4,297.2	(4.3)	(5.2)	0.9	2.0	(1.1)
Southern Europe:						
France	4,837.4	3.8	(0.2)	4.0	_	4.0
Italy	1,167.7	(4.8)	(0.3)	(4.5)	_	(4.5)
Other Southern Europe	1,492.5	6.3	(0.2)	6.5	_	6.5
	7,497.6	2.8	(0.2)	3.0	_	3.0
Northern Europe	5,129.1	1.9	(5.4)	7.3	6.1	1.2
APME	2,471.3	10.4	2.3	8.1	2.3	5.8
Right Management	258.9	(5.4)	(2.0)	(3.4)	_	(3.4)
ManpowerGroup	\$19,654.1	1.7%	(2.4)%	4.1%	2.3%	1.8%





Source: Manpower 2016 Annual Report

# Contrast Between: the Direct Hire ATS and the Staffing (Temporary Hire) ATS

A power struggle between the resume and the application

VS

#### **Staffing**

- Core
- Proactive
- Resume-driven
- Sourcing-driven

#### **Direct Employment**

- Support
- Reactive
- •
- Application-driven
- Talent Management-driven



#### **Middle Person**

**Employment Agencies** 

RPOs



#### Demo

Incoming Resume Report **Talent Search** Resume parsing through Olyvr EEO



#### **Software Selection**





### **Data Privacy**



#### **Behavioral Economics**



#### **Recommended Readings**

Kotter: A Sense of Urgency (Emphasis on Chapter 7)

Ariely: Predictably irrational

Goleman: Emotional Intelligence

Thaler: Nudge

Pink: A whole New Mind, Why Right Brainers will Rule the Future

Cottrell: Monday Morning Leadership



### Thank You

Presented By: Diya Obeid, Founder & CEO, JobDiva

